

Waterford Area Boundary

Review:

Public Meeting#2





Review - Current Situation – School Spaces (2022 Actuals)

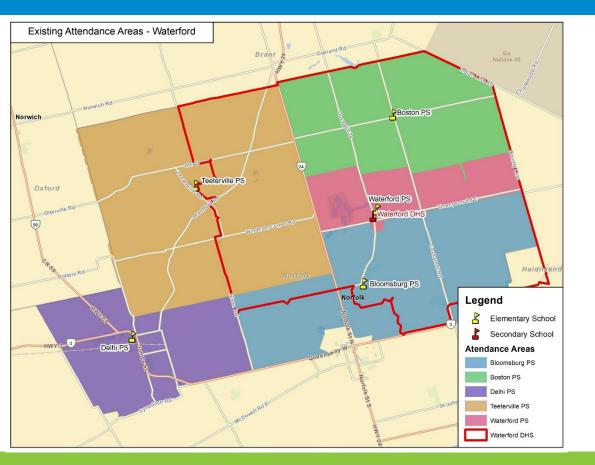
School	OTG	2022 Enrolment	Utilization	# of Portables (2022)
Bloomsburg PS	268	190	71%	0
Boston PS	233	198	85%	0
Delhi PS	412	375	91%	0
Teeterville PS	272	219	81%	0
Waterford PS	285	402	141%	7
Total	1,470	1,384	94%	7



Review - Current Situation - School Spaces

				Surplus Space														
School	Capacity	Portables	Site Size (ac)	2018	2019	2020	2021	2022	2023	2024	2025	2026	2027	2028	2029	2030	2031	2032
Bloomsburg Public School	268	0	5.3	61	67	98	74	77	80	81	91	90	94	96	98	94	100	96
Boston Public School	233	0	3.5	45	43	67	29	34	36	41	47	50	55	50	48	45	49	51
Delhi Public School	412	0	4.9	-9	-10	126	25	36	37	31	25	17	2	-2	-7	-15	-21	-31
Teeterville Public School	272	0	4.9	68	57	90	56	52	57	60	59	56	59	60	68	69	71	71
Waterford Public School	285	7	5.2	-55	-92	-49	-125	<mark>-118</mark>	<mark>-146</mark>	<mark>-167</mark>	<mark>-203</mark>	<mark>-212</mark>	<mark>-234</mark>	<mark>-243</mark>	<mark>-251</mark>	<mark>-262</mark>	<mark>-262</mark>	<mark>-262</mark>
Waterford District High School	606	0	15.7	236	260	284	253	238	240	215	215	203	196	192	191	189	186	186
Total	2076	7	39.53	346	325	616	312	319	304	261	234	204	172	153	147	120	123	111

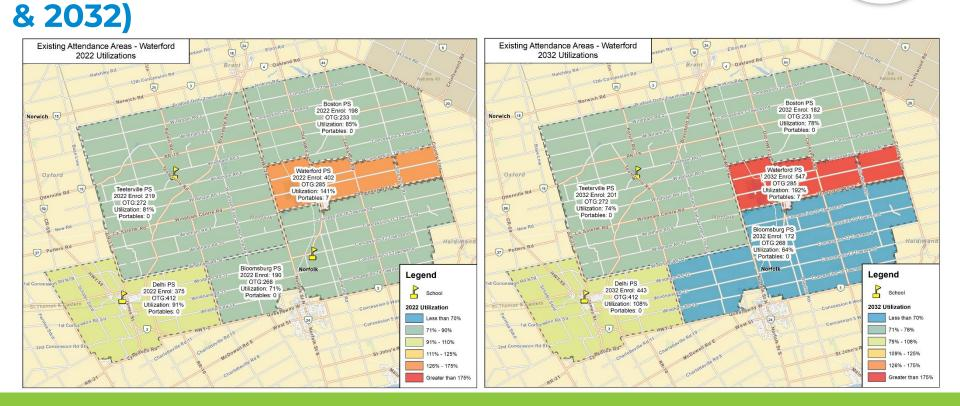




Existing Attendance Areas

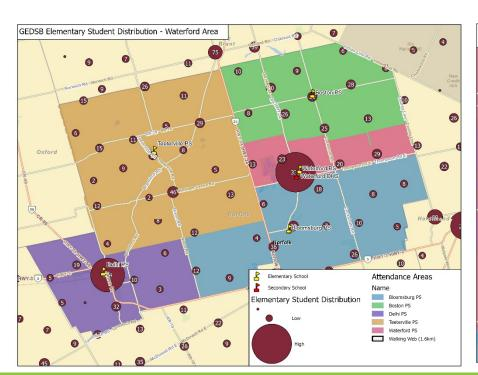
Current Situation – Enrolment & Utilization (2022)

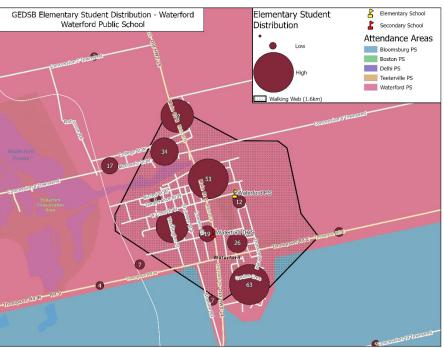




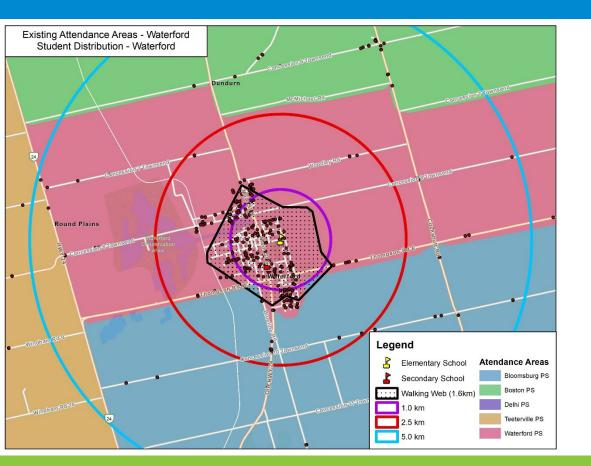


Student Locations/Distances









Student Distances

	# of
Distance	Students
0 - 1.0 KM	180
1.0 - 2.5 KM	183
2.5 - 5.0 KM	88
Total	451
Within Walking Web	255



Boundary Review Special Ad Hoc Committee: Options Discussed

- Accommodation Option 1: WPS Gr. 8's to WDHS
- Accommodation Option 2: WPS Gr. 7 & 8's to WDHS
- Accommodation Option 3: WPS Gr. 6, 7 & 8's to WDHS
- Accommodation Option 4: Grades 7-8 from all schools in review area attend WDHS
- Accommodation Option 5: WPS 'rural' students attend Boston Public School, WPS students
 S. of Thompson Rd. attend Bloomsburg Public School
- Accommodation Option 6: WPS 'rural' students attend Bloomsburg Public School
- Accommodation Option 7: WPS JK & SK to WDHS



Boundary Review Special Ad Hoc Committee: Combined Elementary/Secondary School Options

- Accommodation Option 1: WPS Gr. 8's to WDHS
- Accommodation Option 2: WPS Gr. 7 & 8's to WDHS
- Accommodation Option 3: WPS Gr. 6, 7 & 8's to WDHS
- Accommodation Option 4: Grades 7-8 from all schools in review area attend WDHS
- Accommodation Option 7: WPS JK & SK to WDHS

Boundary Review Special Ad Hoc Committee:Grade Structure Combinations

School	Grade 6	Grade 7	Grade 8	Grade 6-8	Grade 7-8	JK-SK
Bloomsburg PS	25	15	19	59	34	40
Boston PS	24	23	17	64	40	47
Delhi PS	43	41	39	123	80	62
Teeterville PS	19	24	25	68	49	41
Waterford PS	27	44	26	97	70	85
Total	138	147	126	411	273	275

Waterford PS						
OTG	285					
2022 Enrolment	402					
2022 Utilization	141%					
2022 Surplus Space	-117					

Waterford DHS							
OTG	606						
2022 Enrolment	368						
2022 Utilization	61%						
2022 Surplus Space	238						

Inspire



Boundary Review Special Ad Hoc Committee: School Boundary Change Options

- Accommodation Option 5: WPS 'rural' students attend Boston Public School, WPS students
 S. of Thompson Rd. attend Bloomsburg Public School
- Accommodation Option 6: WPS 'rural' students attend Bloomsburg Public School

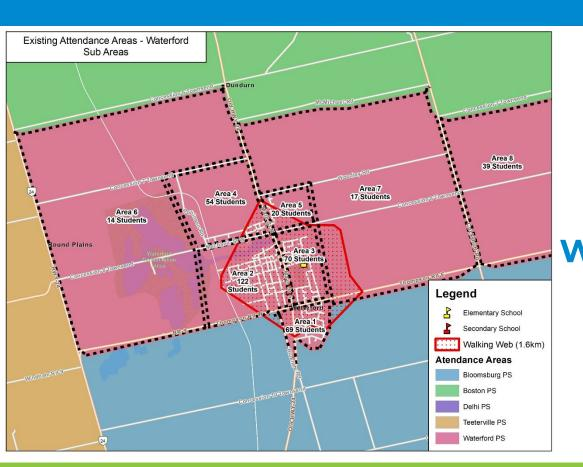


Boundary Review Special Ad Hoc Committee: Boundary Change Options (Grades JK-8)



- Accommodation Option 5: WPS 'rural' students (~135 total) attend Boston Public School (~75), WPS students S. of Thompson Rd. attend Bloomsburg Public School (~60)
- Accommodation Option 6: WPS 'rural' students (~60) attend Bloomsburg Public School





Boundary Review Special Ad Hoc Committee: Sub Area: Waterford PS Boundary

Area	# of Students
Area 1	69
Area 2	122
Area 3	70
Area 4	54
Area 5	20
Area 6	14
Area 7	17
Area 8	39
Total	405

Boundary Review Special Ad Hoc Committee: What Are The Committee's 2 Preferred Final Options

- 1. Accommodation Option 2 (Revised With Options 5 and 6):
 - WPS Gr. 7 & 8's to WDHS WITH a boundary change
 - Boundary Change: Move students all to <u>one</u> school or <u>multiple</u> schools?
 - How many students? Portable/Space implications?

2. Accommodation Option 3: WPS Gr. 6, 7 & 8's to WDHS



2 Preferred Final Options

1. Accommodation Option 2 (Revised): WPS Gr. 7 & 8's to WDHS WITH a boundary change

Current Conditions								
School	OTG	2022 Enrolment	Utilization	# of Portables (2022)				
Bloomsburg PS	268	190	71%	0				
Boston PS	233	198	85%	0				
Delhi PS	412	375	91%	0				
Teeterville PS	272	219	81%	0				
Waterford PS	285	402	141%	7				
Total	1,470	1,384	94%	7				
Waterford DHS	606	368	61%	0				

Proposed Conditions - Option 2							
				# of			
		2022		Portables			
School	OTG	Enrolment	Utilization	(2022)			
Bloomsburg PS	268	190	71%	0			
Boston PS	233	198	85%	0			
Delhi PS	412	375	91%	0			
Teeterville PS	272	219	81%	0			
Waterford PS	285	332	116%	3			
Total	1,470	1,384	94%	3			
Waterford DHS	606	438	72%	0			

Proposed Conditions - Option 2 + Option 5							
		0000		# of			
School	OTG	2022 Enrolment	Utilization	Portables (2022)			
Bloomsburg PS	268	245	91%	0			
Boston PS	233	258	111%	2			
Delhi PS	412	375	91%	0			
Teeterville PS	272	219	81%	0			
Waterford PS	285	217	76%	0			
Total	1,470	1,389	94%	2			
Waterford DHS	606	438	72%	0			

Proposed Conditions - Option 2 + Option 6							
				# of			
		2022		Portables			
School	OTG	Enrolment	Utilization	(2022)			
Bloomsburg PS	268	245	91%	0			
Boston PS	233	198	85%	0			
Delhi PS	412	375	91%	0			
Teeterville PS	272	219	81%	0			
Waterford PS	285	277	97%	0			
Total	1,470	1,384	94%	2			
Waterford DHS	606	438	72%	0			

- Accommodation
 Option 5: WPS
 'rural' students
 (~115 total) attend
 Boston Public
 School (~60), WPS
 students S. of
 Thompson Rd.
 attend
 Bloomsburg
 Public School
 (~55)
- Accommodation
 Option 6: WPS
 'rural' students
 (~55) attend
 Bloomsburg
 Public School



2 Preferred Final Options

2. Accommodation Option 3: WPS Gr. 6, 7 & 8's to WDHS

Current Conditions								
School	OTG	2022 Enrolment	Utilization	# of Portables (2022)				
Bloomsburg PS	268	190	71%	0				
Boston PS	233	198	85%	0				
Delhi PS	412	375	91%	0				
Teeterville PS	272	219	81%	0				
Waterford PS	285	402	141%	7				
Total	1,470	1,384	94%	7				
Waterford DHS	606	368	61%	0				

Proposed Conditions - Option 3				
School	ОТС	2022 Enrolment	Utilization	# of Portables (2022)
Bloomsburg PS	268	190	71%	0
Boston PS	233	198	85%	0
Delhi PS	412	375	91%	0
Teeterville PS	272	219	81%	0
Waterford PS	285	305	107%	2
Total	1,470	1,384	94%	2
Waterford DHS	606	465	77%	0



Please submit comments and questions to

planning@granderie.ca

Thank you!